## SARTURIUS

# Octet® R2 System

The System that Grows with Your Biomolecule Characterization Needs



### Key Features and Benefits

- Most budget-friendly option designed for academic and start-up labs
- Flexibility of field upgrade to a 4-channel or 8-channel Octet® system for higher throughput
- High-quality kinetic screening and affinity characterization
- Microfluidics-free Dip and Read format reduces assay time and maintenance cost
- Crude sample compatibility saves valuable time by eliminating the need for sample pre-treatment

- Two parallel, independent channels, with the flexibility of using the second channel for a reference or for more samples
- Versatility to detect and analyze a diverse range of biomolecules from small molecules to viruses
- Non-destructive sampling to conserve precious samples for other assays
- Equipped with sample plate cooling for temperaturesensitive proteins and assays
- Easy to learn and use
- Integrated acquisition and analysis software eliminates dependency on external software.

### Product Information

The 2-channel Octet® R2 system offers an advanced, fluidics-free approach to protein analysis, with a wide variety of off-the shelf Dip and Read biosensors for rapid binding kinetics and quantitation analysis. This system utilizes Sartorius' label-free Bio-Layer Interferometry (BLI) technology, enabling direct detection of specific proteins and other biomolecules — even in complex mixtures like crude cell culture supernatants and lysates.

Priced for academic and start-up customers, The Octet® R2 system offers low-cost access to accurate and sensitive biomolecular interaction data. Labs with lower throughput needs are no longer bound by the trade-off between cost and performance when choosing a label-free assay system.

This system can be used for a wide range of analyses including kinetic analysis, quantitation of IgGs and other proteins, reagent qualification, immunoassay development, bioprocess development, quality analysis, crude antibody screening, epitope binning/mapping, ligand binding assays and small molecule analysis, cell signaling mechanism studies and infectious disease monitoring. Analysis can be done using a single or both channels, enabling flexibility in sample throughput.

## Making Quality Analysis Affordable and Flexible

The Octet® R2 system provides a low-cost entry point for labs with lower throughput needs while providing the flexibility to upgrade to the higher channel Octet® R4 and Octet® R8 systems when the need arises. The upgrade is performed on-site within a single visit by trained Sartorius engineers, which minimizes instrument and operator downtime and saves on the cost and time of shipping the old unit to the factory. In addition, sample reuse capability and minimal preparation time combined with robust instrumentation reduces significant equipment and reagent costs. Optional biosensor regeneration further lowers the assay cost per sample. All Octet® platforms come with integrated Octet® BLI Discovery Software for data acquisition and the Octet® Analysis Studio Software for HT data analysis.

### Quantitation Assays

The Octet® R2 system directly measures the presence of specific proteins and other molecules in solution with minimal interference from complex matrices. Accurate and reproducible concentrations can be determined in as little as 2 minutes per sample using a simple, one-step assay

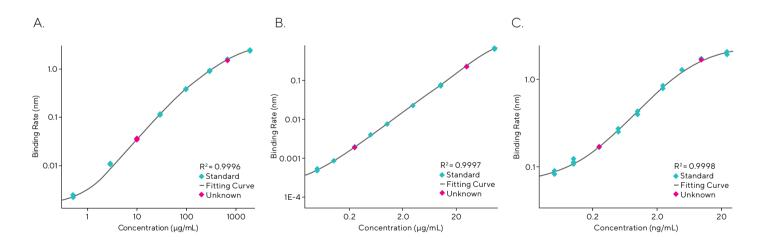


Figure 1: Quantitation Assays.

- A) Detection of Human IgG and unknown samples using Protein A Biosensors on the Octet® R2 system with assay parameters of 400 rpm speed, 2 minutes per sample, at 30°C. The standard curve (0.5–2000 μg/mL) is shown on a log-log scale fitted with the unweighted 5-parameter logistic (5PL) regression model.
- B) Detection of Human IgG and unknown samples using Protein A Biosensors on the Octet® R2 system with assay parameters of 1000 rpm speed, 5 minutes per sample, at 30°C. The standard curve (0.05–100 μg/mL) is shown on a log-log scale fitted with the unweighted 5-parameter logistic (5PL) regression model.
- C) Detection of MabSelectSure analyte and unknown samples using Protein A Biosensors on the Octet® R2 system. The standard curve (0.05-25 ng/mL) is shown on a log-log scale fitted with the weighted 4-parameter logistic (4PL) regression model.

(Figure 1). High sensitivity in quantitation can be easily achieved by increasing read time and shake speed as shown in Figure 1B. Even higher sensitivity can be achieved to sub-ng/mL levels with 2-step or 3-step assay formats as shown in Figure 1C, allowing automated measurement of contaminants such as host cell proteins and residual protein A–faster and more precisely than ELISA. Process economics can be improved further by regenerating and re-using the biosensors.

### Kinetic Assays

The Octet® R2 system monitors binding events in real time to calculate on rates ( $k_a$ ), off rates ( $k_d$ ) and affinity constants ( $K_D$ ). The superior sensitivity of the system enables measurement of small (Figure 2) and large (Figure 3) molecules and kinetic constants over a broad range. The sample plate temperature can be controlled from 15–40°C, which enables reliable kinetic determinations at different temperatures for temperature-sensitive proteins. Additional advantages of sample cooling include the ability to rapidly determine binding rate constants at multiple temperatures to extrapolate thermodynamic measurements. The Octet® R2 system's channels can be used independently to measure samples for screening purposes or in tandem, pairing the sample read with a dedicated reference for high-quality kinetic characterization.

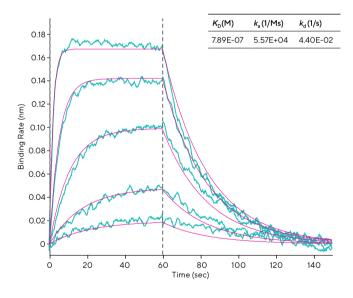
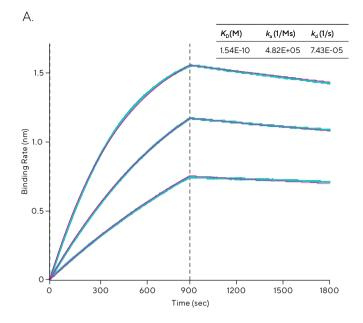


Figure 2: **Small Molecule Characterization.** Kinetic analysis of the interaction between a ligand, biotinylated-carbonic-anhydrase and the small molecule analyte Furosemide (330.7 Da) with Super Streptavidin (SSA) Biosensors at 1000 rpm and 25°C on an Octet® R2 system. Furosemide working solutions were prepared in serial dilutions of 0.1, 0.3, 1.0. 3.0, 10.0  $\mu$ M respectively. Data was processed and curve fitted using a 1:1 binding model.



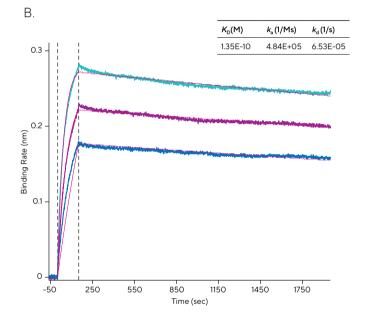


Figure 3: Large Molecule Characterization.

A) Kinetic analysis of the interaction between biotinylated human CD64 and humanized IgG1K monoclonal antibody with High Precision Streptavidin 2.0 (SAX 2.0) Biosensors at 1000 rpm and 25°C on an Octet® R2 system. Humanized IgG1K mAb working solutions were prepared in serial dilutions of 1, 2 and 4 nM respectively. Data was processed and curve fitted using a 1:1 binding model.

B) Kinetic analysis of the interaction between biotinylated anti Her2 and Her2 protein with High Precision Streptavidin 2.0 (SAX 2.0) Biosensors at

1000 rpm and 25°C on an Octet® R2 system. Her2 working solutions were prepared in serial dilutions of 14.3, 28.5 and 57.0 nM respectively. Data was processed and curve fitted using a 1:1 binding model.

## Octet® BLI Discovery and Analysis Studio Software

Pre-defined templates in Octet® BLI Discovery Software streamlines setup prior to running an assay and minimizes training needs. Octet® Analysis Studio Software can overlay data from multiple plates over an extensive range of parameters and metrics to analyze acquired data from an entire project, thereby reducing analysis time from hours to

minutes. All settings in Octet® Analysis Studio Software can be saved and re-loaded for new similar datasets to speed up routine assays. The software can also generate customized reports of the experiments, combining various data elements such as graphs, text boxes, data tables, images and experimental details (Figure 4). These reports are ready to be uploaded to an electronic notebook or stored in the company database.

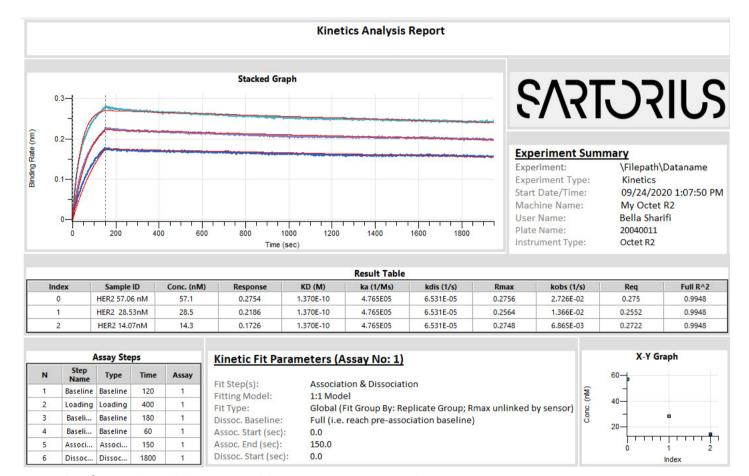


Figure 4: Octet® Analysis Studio Software version 12.2 and above enables creation of customized reports that can be uploaded into electronic notebooks and added to the database. In addition to the customized reports, Octet® Analysis Studio Software enables analysis of multiple plates and experiments together to maximize workflow efficiency.

### Octet® R2 System Technical Specifications¹

ors r cules,
r ( <sub>D</sub> ) cules, ecific
cules, ecific
ing f fits ed rices
dia ),
oplate

1	All specifications	are subject	to change	without notice.
---	--------------------	-------------	-----------	-----------------

<sup>2</sup> Baseline noise and drift are tested at 25 °C.

Quantitation and	kinetics
Throughput	Up to 2 assays in parallel
Molecular weight detection	>150 Da
Analysis time per sample	<ul> <li>hIgG Quantitation in 2 minutes for 2 samples</li> <li>Real-time kinetic binding experiments from 5 minutes to 4 hours for kinetic analysis</li> </ul>
Association rate constant $(k_a)$	10 <sup>1</sup> -10 <sup>7</sup> M <sup>-1</sup> s <sup>-1</sup>
Dissociation rate constant $(k_d)$	10 <sup>-6</sup> -0.1 s <sup>-1</sup>
Affinity $(K_D)$ constant	1 mM-10 pM
Quantitation range for hIgG	0.05 μg/mL to 2000 μg/mL
Baseline noise²	≤ 4.0 pm (RMS)
Baseline drift²	≤ 0.12 nm/hour
Instrument	
Dimensions (H x W x D)	19.5 in x 22 in x 18.2 in (49 cm x 56 cm x 46 cm)
Weight	72 lb (32.7 Kg)
Electrical requirements	Mains: 100-120/200-240 VAC, 50/60 Hz, 4 A max
Power consumption	200 W (300 W peak)
Data handling and	storage
PC operating systems	Windows® 10 Professional, 64-bit Windows 7 Professional, 64-bit Windows 7 Professional, 32-bit
Compliance	
Safety standards	CE, Nemko

### Ordering Information

Part No. UOM		Description
Octet® R2 / 30-0512	System	Includes Octet® R2 instrument, Octet® Software, desktop computer, LCD monitor, accessory kit and one-year warranty
41-0327	Kit	Octet® R2 Installation and Operational Qualification Kit

### **Related Products**

Part No.	UOM	Description	
Octet® R4 / 30-0514	System	Includes Octet® R4 instrument, Octet® Software, desktop computer, LCD monitor, accessory kit and one-year warranty	
41-0326	Kit	Octet® R4 Installation and operational qualification kit	
Octet® R8 / 30-0518	System	Includes Octet® R8 instrument, Octet® Software, desktop computer, LCD monitor, accessory kit and one-year warranty	
Octet® R8-GxP Package / 30-0518-GxP	System	Includes Octet® R8 instrument, Octet® 21 CFR Part 11 Software, desktop computer, LCD monitor, accessory kit, IQOQ/PQ kits and services and one-year warranty	
18-5132	Pack	Single-use evaporation covers to extend the experiment up to 12 hours. 3 covers per pack	
18-1176	Kit	Octet® R8 Performance Qualification – Quantitation Kit	
18-1177	Kit	Octet® R8 Performance Qualification – Kinetics Kit	
18-1178	Kits Bundle	Octet® R8 Performance Qualification Kits Bundle	
41-0325	Kit	Octet® R8 Installation and Operational Qualification Kit	
50-0296	Pack	Octet® Software Validation Package	

### Upgrade and Maintenance Services

Contact your regional sales representative for all the upgrade and maintenance services offered with the Modular Octet® R series configurations.

### More Information

For more information about Sartorius' Octet® platform for label-free, real-time detection of biomolecular interactions, applications and services, visit www.sartorius.com/octet or contact us directly at +1888 OCTET 75.

### **Technical Support**

For technical questions please contact Sartorius Technical Support at octetsupport@sartorius.com.

### Germany

Sartorius Lab Instruments GmbH & Co. KG Otto-Brenner-Strasse 20 37079 Goettingen Phone +49 551 308 0

#### USA

Sartorius Corporation 565 Johnson Avenue Bohemia, NY 11716 Phone +1 888 OCTET 75 Or +1 650 322 1360